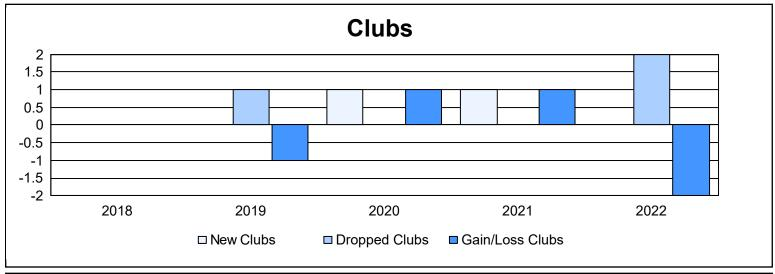
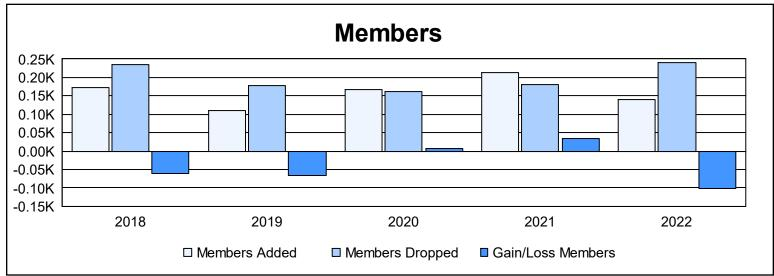
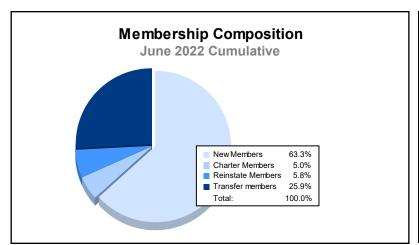
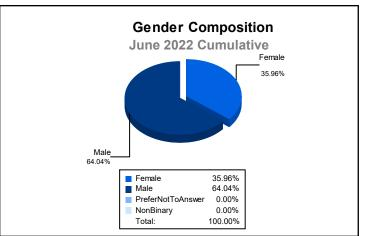
District 201N2 As of June 2022 Cumulative

Year	New Clubs	Dropped Clubs	Gain/ Loss Clubs	New Members	Charter Members	Reinstate Members	Transfer Members	Total Member Added	Total Members Dropped	Gain/ Loss Members
2017-2018	0	0	0	150	2	4	16	172	234	-62
2018-2019	0	1	-1	90	1	9	10	110	177	-67
2019-2020	1	0	1	122	34	3	8	167	161	6
2020-2021	1	0	1	159	31	6	18	214	180	34
2021-2022	0	2	-2	88	7	8	36	139	240	-101
Average	0	1	0	122	15	6	18	160	198	-38









MBR0065 Page 2 of 2 9/12/2022 2:35:23PM